

Treatment Victim Advocate Survey Results

Kelly Hume

March 27, 2019



COLORADO Department of Public Safety

Overview

- Purpose
- Sample Summary
- Services Provided
- Victim Contact
- MTT Process
- Feedback



Purpose

 The purpose of this data collection was to get feedback from Treatment Victim Advocates (TVAs) regarding role of TVAs on Multi-disciplinary Treatment Teams (MTTs), including how their expertise is incorporated, workload, and fees for service, so the DVOMB can take action where needed.

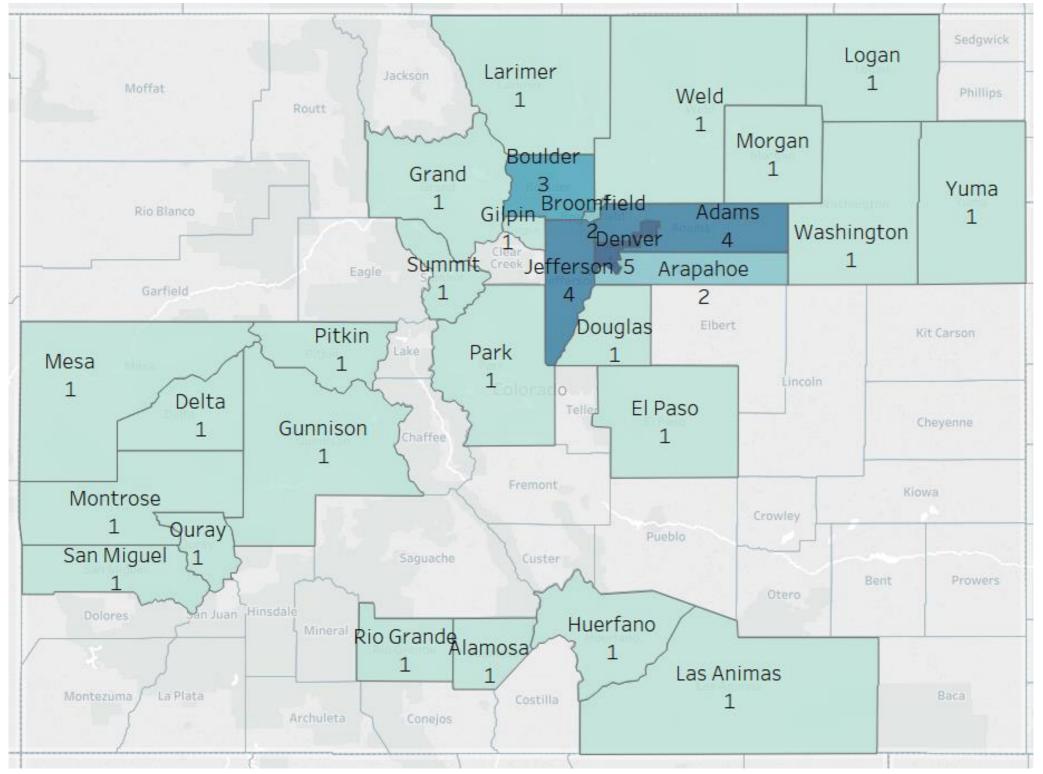


Sample Summary

- N=13 (34% of all TVAs in Colorado [38])
- Statewide Services
 - 54% (n=7) Yes
- Region Served
 - Rural: 77% (n=10)
 - Urban: 54% (n=7)
 - Suburban: 39% (n=5)



Sample Summary



*Individuals may be represented more than once depending on how many counties they serve.

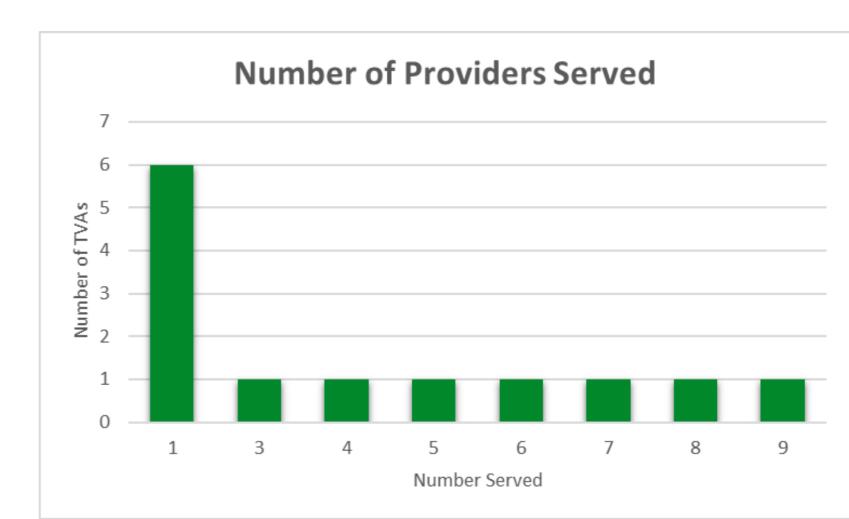
Count of County

1

5



- Number of Treatment Providers Served
 - Average: 3.7
 - Median: 3
 - Range: 1 9





- Employment Type (n=13) check all that apply
 - 54% Independent contractor for multiple providers
 - 23% Community-based program
 - 15% Contract employee with individual provider
 - 8% Employee at treatment agency



- Payment Method (n=10*) check all that apply
 - 40% Per client contact
 - 30% Hourly
 - 20% Flat Rate Monthly
 - 10% Other (Salary)

*3 cases excluded due to non-quantifiable information

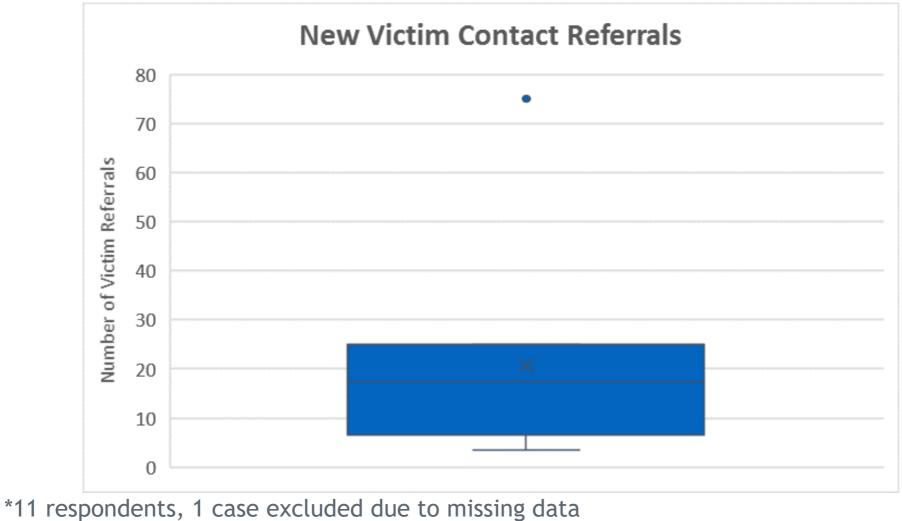


- Average Monthly Income (n=10*)
 - Average: \$631 Range \$175 \$3,167
 - Median: \$500



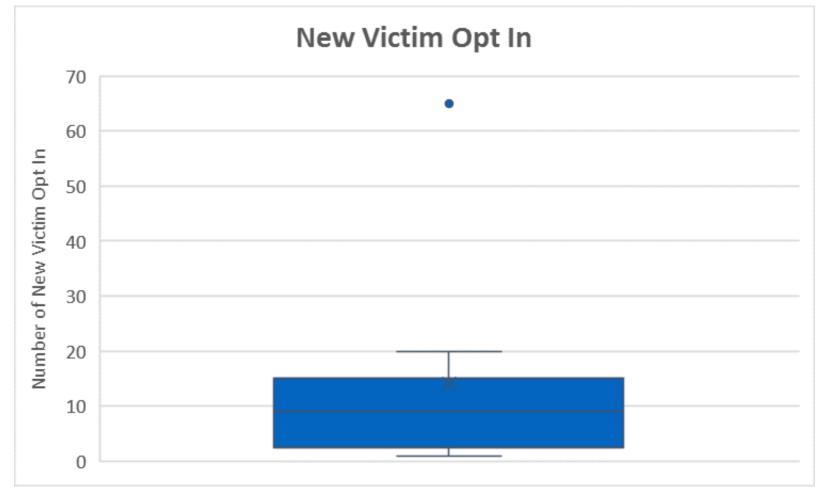


- Average New Victim Contact Referrals Per Month (n=10*)
 - Average: 18.9 Range: 3 75
 - Median: 17.5





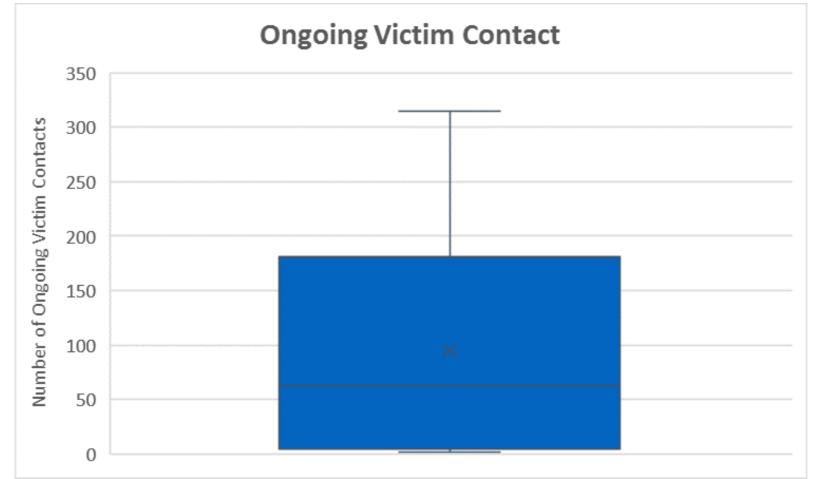
- Average New Victim Opt In (n=9*)
 - Average: 14 Range: 1 65
 - Median: 9



*11 respondents, 2 case excluded due to missing data



- Average Ongoing Contact (n=10*)
 - Average: 94.5 Range: 2 315
 - Median: 65.2



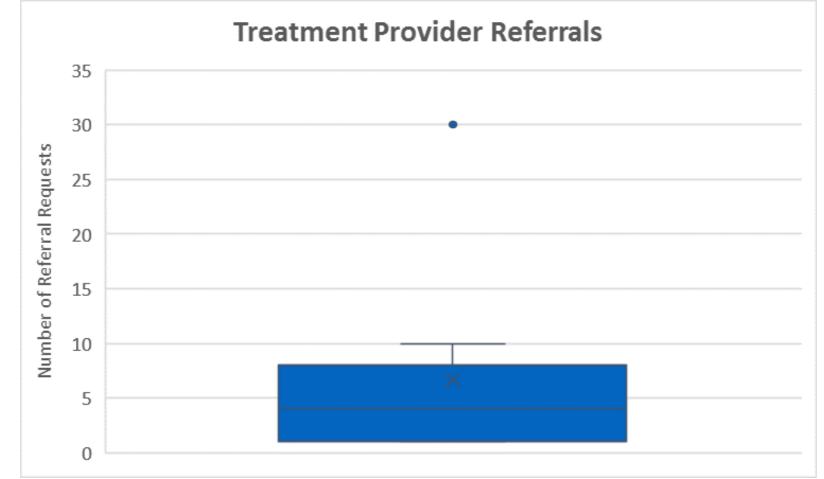
*11 respondents, 1 case excluded due to missing data



- Treatment Provider Contact Requests (n=9*)
 - Average: 7.4

• Range: 1 - 30

• Median: 4.5

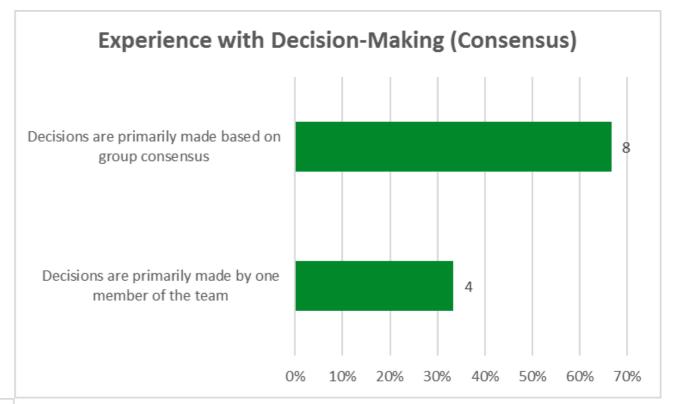


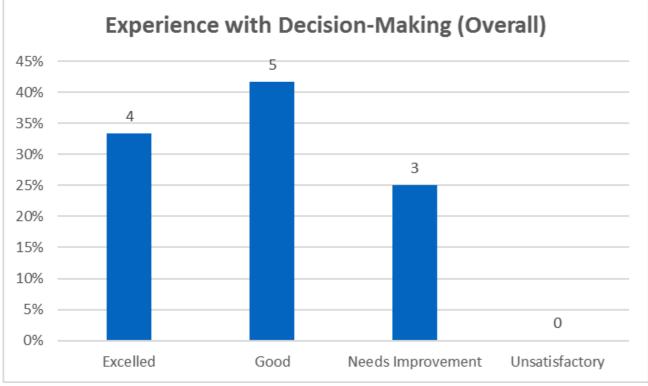
*10 respondents, 1 case excluded due to missing data



MTT Process

- Experience with MTT Decision-Making (n=12)
 - 67% decisions made by group consensus
 - 33% decision made by one member of team





- Experience with MTT Decision-Making (n=12)
 - 75% rated either Excellent or Good (33% and 42%, respectively)
 - 25% rated Needs Improvement
 - 100% indicated the Victim Advocate was left out of decision making process (n=2)



MTT Process

- Experiences working with MTTs (n=6*)
 - Positive: 3
 - Negative: 2
 - Mixed: 1
 - General Comment: need more communication

*8 respondents, 2 case excluded due to missing data



MTT Process

- Collaboration with Community-Based Victim Service Organizations (n=10)
 - 90% Yes
 - 10% no

Community-Based Victim Service Organizations 100% 9 90% 80% 70% 60% 50% 40% 30% 20% 1 10% 0% Yes No

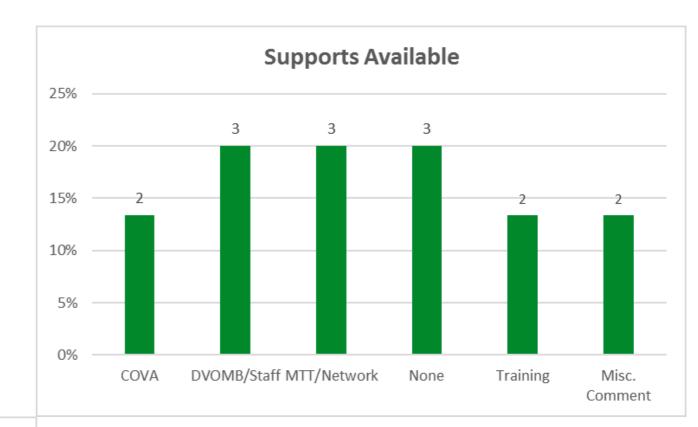


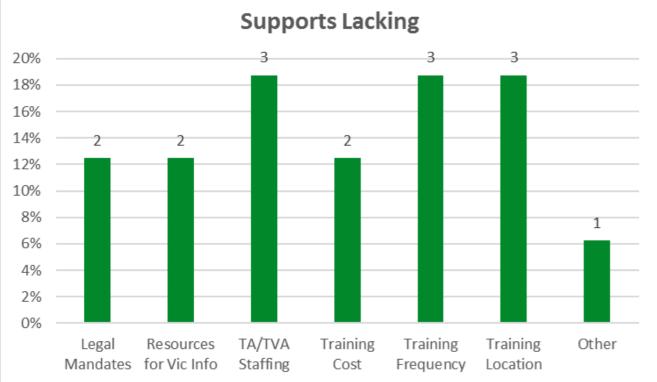
- Collaboration with Probation Victim Service Officers (VSOs) (n=13)
 - 62% No
 - Comments suggest probation is not interested in collaboration/information sharing
 - 38% Yes



Feedback

- Supports Available (n=11)
 - COVA
 - DVOMB/Staff
 - MTT/Network
 - Training



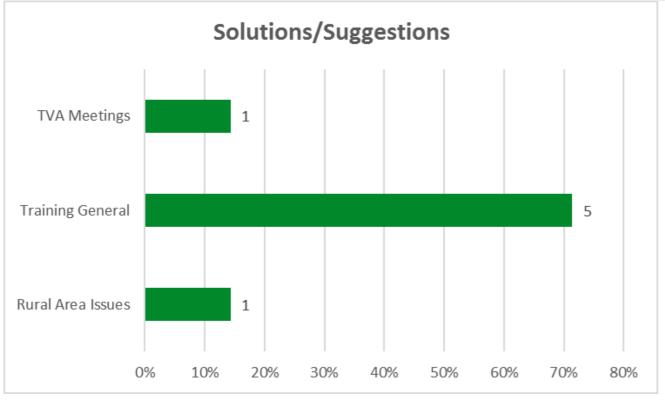


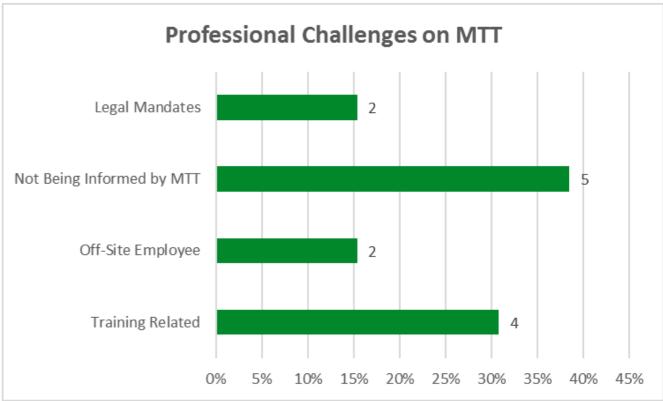
- Supports Lacking (n=13)
 - Legal Mandates
 - Resources to Access Victim Info
 - Technical Assistance/TVA Staffing Meetings
 - Affordable Training, Training Location (Rural), Training Frequency



Feedback

- Professional Challenges on MTT (n=12, k=13)
 - COVA
 - DVOMB/Staff
 - MTT/Network
 - Training





- Solutions/Suggestions (n=8*)
 - TVA Meetings for networking and staffing
 - Training
 - TVA Specific
 - Special Topics
 - MTT Specific
 - Address issues specific to rural areas

